



Science Arts & Métiers (SAM)

is an open access repository that collects the work of Arts et Métiers Institute of Technology researchers and makes it freely available over the web where possible.

This is an author-deposited version published in: <https://sam.ensam.eu>
Handle ID: <http://hdl.handle.net/10985/15656>

To cite this version :

Antonio RODRIGUEZ DE CASTRO, Azita AHMADI-SENICHAULT, Abdelaziz OMARI - Using Xanthan Gum Solutions to Characterize Porous Media with the Yield Stress Fluid Porosimetry Method: Robustness of the Method and Effects of Polymer Concentration - Transport in Porous Media - Vol. 122, n°2, p.357-374 - 2018

Any correspondence concerning this service should be sent to the repository

Administrator : scienceouverte@ensam.eu



Using Xanthan Gum Solutions to Characterize Porous Media with the Yield Stress Fluid Porosimetry Method: Robustness of the Method and Effects of Polymer Concentration

Antonio Rodríguez de Castro¹ 
Azita Ahmadi-Sénichault² · Abdelaziz Omari³

Abstract The yield stress fluids porosimetry method (YSM) was recently presented as a simple and non-toxic potential alternative to the extensively used mercury intrusion porosimetry (MIP). The success of YSM heavily relies on the choice of an appropriate yield stress fluid to be injected through the investigated porous medium. In previous works, xanthan gum aqueous solutions were used due to their ability to exhibit a pseudo-yield stress without substantial levels of unwanted thixotropy or viscoelasticity. Given that YSM is based on the existence of a yield stress, the accuracy of the obtained pore size distribution (PSD) crucially depends on the capacity of the injected fluid to emulate the shear rheology of a yield stress fluid. However, this capacity has still not been fully assessed in the case of xanthan gum solutions. Neither has the robustness of YSM with regard to errors in the determination of the shear-rheology parameters of the injected fluid been analysed. The shear viscosity of polymer solutions is known to be deeply influenced by polymer concentration. For these reasons, a first objective of this work is to evaluate the effect of polymer concentration on the accuracy of PSDs obtained by YSM when using xanthan gum solutions as injected fluids in laboratory experiments. To do so, xanthan gum solutions with different polymer concentrations were injected through analogous samples of a sintered silicate and the obtained PSDs were compared to the results of standard MIP. Moreover, the sensitivity of YSM to errors in the experimental determination of the shear-rheology parameters was also investigated through numerical experiments. The results of the present work permitted to gain further insight into the viability of YSM as an efficient alternative to MIP.

Keywords Porosimetry · Pore size distribution · Yield stress fluids · Experimental method

✉ Antonio Rodríguez de Castro
antonio.rodriguezdecastro@ensam.eu

¹ Laboratoire MSMP – EA7350, Arts et Métiers ParisTech, Rue Saint Dominique, 51006 Châlons-en-Champagne, France

² CNRS, I2M Bordeaux, Arts et Métiers ParisTech, Esplanade des Arts et Métiers, 33405 Talence, France

³ Bordeaux-INP, CNRS, I2M Bordeaux, Esplanade des Arts et Métiers, 33405 Talence, France

1 Introduction

Pore size distribution (PSD) is known to profoundly influence the movement and distribution of fluids inside a porous medium as well as the transport and reaction of chemicals (Lala and El-Sayed 2017; Zhao et al. 2017). Some properties that are intimately linked to the PSD, e.g. capillary pressure curves, are used as inputs to reservoir simulation software (Rezaee 2015) and provide valuable information for management and decision making. Also, several methods used in enhanced oil recovery (EOR) are based on flooding with chemicals such as polymer solutions, foams or emulsions with the purpose of reducing the mobility ratio of displacing fluid to the displaced fluid (Wang et al. 2017). This results in reduction of viscous fingering and therefore in improved sweep efficiency in the reservoir (Sheng 2011). The PSD of the reservoir rock greatly affects the propagation of the fluid front and is often determinant to choose the most appropriate recovery technique. PSD is also extensively used to predict many processes of interest in soils (Zaffar and Lu 2015; Houston et al. 2017), e.g. biological dynamics (Monga et al. 2009) or decomposition of organic carbon (Juarez et al. 2013).

Despite the rapid progress in non-destructive imaging techniques such as X-ray computed tomography (Houston et al. 2017; Lindquist and Venkatarangan 2000; Burlion et al. 2006; Prodanovic et al. 2006, 2007; Wildenschild and Sheppard 2013; Viani et al. 2017), mercury intrusion porosimetry (MIP) is still at present the most widely used method to determine PSD (Giesche 2006; Zhou et al. 2017; Choi et al. 2017). Some of its advantages are the broad range of attainable pore sizes (~ 3.5 nm to $300\text{ }\mu\text{m}$), the relatively short duration of the test (~ 3 h) and the popularity of a well-established method that is recognized as the reference one. Diamond (2000) reviewed the conditions that must be met for MIP measurements to provide valid estimates of the PSD of porous solids. This author showed that this technique should be discarded in some cases due to indiscriminate filling of large and small pores once the pressure corresponding to the largest entrance or opening (threshold diameter) is reached. Also, MIP presents other serious drawbacks including toxicity of the employed fluid and low performance for unconsolidated porous media. Motivated by the preceding considerations, the IUPAC (International Union of Pure and Applied Chemistry) strongly emphasized the interest and the need to develop new effective and non-toxic porosimetry methods (Rouquerol et al. 2012). Furthermore, availability of MIP for the near future is threatened by the progressive mercury phase-out and the new international legislation that will be applicable following the ratification of the Minamata Convention on Mercury in October 2013 (United Nations 2013).

The theoretical basis of a porosimetry method based on the injection of yield stress fluids was first proposed by Ambari et al. (1990). These authors presented a procedure to derive the PSD from the measurement of the flow rate, Q , as a function of the pressure gradient, ∇P , when a yield stress fluid is injected through a bundle of parallel capillaries whose radii are distributed following a specific distribution (PSD). Only the simple case of a Bingham fluid ($n = 1$) was investigated in this first work. The method was extended to the case of a bundle of randomly oriented capillaries by Chaplain et al. (1992). In a later work, Oukhlef et al. (2014) successfully performed analytical inversion of numerically generated (Q , ∇P) data for the flow of Bingham and Casson fluids through different bundles of capillaries. The mathematical determination of the PSD was achieved by using the partial derivatives of the continuous function resulting from polynomial regression of the experimental (Q , ∇P) data.

On the grounds of the preceding theoretical and numerical considerations, the basis of the yield stress fluids method (YSM) to obtain the PSD of a porous medium from laboratory experiments was presented by Rodríguez de Castro et al. (2014). YSM relies on considering

the extra increment of Q when ∇P is steeply increased, as a consequence of the pores of smaller and smaller radius that are newly incorporated to the flow. The critical behaviour of path opening during flow of a yield stress fluid in porous media was numerically and experimentally investigated by Chevalier and Talon (2015a,b). Also, Nash and Rees (2017) showed that the manner in which flow begins once the threshold pressure gradient is exceeded strongly depends on the channel size distribution of the porous media.

Recently, Rodríguez de Castro et al. (2016) performed a series of YSM experiments to characterize different porous media using a unique yield stress fluid in order to evaluate the influence of the type of porous media on the accuracy of the obtained PSD. These authors used an aqueous xanthan gum polymer solution as injected fluid and their results showed that YSM succeeded in providing representative PSDs for the tested media. YSM was presented as a potential alternative to MIP, based on the simplicity of the tests, their low cost as compared to MIP and X-ray microtomography devices, and the non-toxicity of the injected fluid. Moreover, YSM is versatile and can be used to characterize different types of porous media, e.g. unconsolidated porous media for which MIP and other currently used methods are not efficient. In the same work, Rodríguez de Castro et al. (2016) identified some of the critical questions regarding the experimental feasibility of the method, e.g. polymer adsorption, polymer retention and mechanical degradation of the polymer. Whereas no sign of important adsorption and mechanical degradation was reported, polymer retention, i.e. mechanical entrapment of the polymer macromolecules in the small pores, was shown to be important at the lowest flow rates due to the random orientation of the polymer molecules at these flow rates. An adapted experimental protocol was also proposed by the authors to minimize polymer retention.

Despite the recent progress, the robustness of YSM has still not been fully assessed. In particular, the sensitivity of the obtained PSDs with respect to errors in the determination of the shear-rheology parameters of the injected fluid is still unclear. Also, the capacity of xanthan gum solutions to approach the behaviour of a yield stress fluid depending on their polymer concentration must be further investigated. In order to accomplish this task, the sensitivity of YSM to errors in input rheological parameters is numerically evaluated in the present work and a set of YSM laboratory experiments using xanthan gum solutions with different polymer concentrations are presented and analysed.

2 Using YSM to Obtain the Pore Size Distribution

The procedure to obtain the PSD of the investigated porous material from the flow rate–pressure gradient raw data (Q_i , ∇P_i) measured during injection of a Herschel–Bulkley-type yield stress fluid was presented in detail by Rodríguez de Castro et al. (2014, 2016). The main aspects of this procedure are highlighted below.

Herschel–Bulkley’s law is often used to describe the rheological behaviour under shear of common yield stress fluids. This law can be written as:

$$\begin{cases} \tau = \tau_0 + k\dot{\gamma}^n & \text{for } \tau > \tau_0 \\ \dot{\gamma} = 0 & \text{for } \tau \leq \tau_0 \end{cases} \quad (1)$$

where τ_0 is the yield stress, k is the consistency and n is the flow index. τ_0 , k and n are generally obtained by fitting the data obtained by measuring the shear rate $\dot{\gamma}$ as a function of the applied shear stress τ using a rheometer.

YSM assumes that the porous medium is homogeneous, isotropic and well represented by a bundle of parallel capillaries of various radii. For a set of (Q_i , ∇P_i) data collected during a

typical YSM experiment, each ∇P_i defines a class of pores of representative radius $r_i = \alpha \frac{2\tau_0}{\nabla P_i}$ ($r_1 > r_2 > \dots > r_N$) where α is a numerical factor greater than unity. The fundamental reason of α being greater than unity is that for a given ∇P_i the resulting Q_i is generated in the pores whose radii are strictly larger than $\frac{2\tau_0}{\nabla P_i}$. In other words, ∇P_i represents only the onset of the contribution to the flow of pores of radius $\frac{2\tau_0}{\nabla P_i}$. Details for the determination of the value of α were provided by Rodríguez de Castro et al. (2014, 2016). In the routine used to calculate the number of pores n_i of a targeted pore class r_i ($i = 1, \dots, N$), and starting with n_1 , successive and increasing positive values are scanned until $Q_s < \sum_{g=1}^i n_g q(\nabla P_s, r_g)$ for a given s . The maximum value is then assigned to n_i . In the preceding inequality, $q(\nabla P, r)$ is the flow rate of a Herschel–Bulkley fluid through a capillary of radius r as a function of ∇P as given by Skelland (1967), and more recently by Chhabra and Richardson (2008).

Once n_i ($i = 1, \dots, N$) have been calculated, the probability in terms of relative frequency $p(r_i) = \frac{n_i}{\sum_{j=1}^N n_j}$ for $i = 1 \dots N$ and in terms of relative volume $p_v(r_i) = \frac{n_i \pi r_i^2}{\sum_{j=1}^N n_j \pi r_j^2}$ for $i = 1 \dots N$ are also obtained. It is highlighted that $p(r_i)$ are the fractions of the numbers of pores and $p_v(r_i)$ are the fractions of the total pore volume in a given class. Also, it is recalled that the parallel bundle of capillaries model used in YSM assumes that all capillaries have equal length. The total flow rate Q as a function of the pressure gradient ∇P corresponding to the obtained PSD is then calculated as follows:

$$Q(\nabla P) = \sum_{i=1}^N n_i q(\nabla P, r_i) \quad (2)$$

Given that the actual rheology of xanthan gum solutions is described by Carreau's model, one may argue that the corresponding $q(\nabla P, r)$ should be computed and used in the inversion to obtain PSD. However, to the best of our knowledge, no simple closed-form expression correlating the volumetric flow rate to the pressure drop in capillaries has been reported in the literature for these fluids (Lopez et al. 2003; Lopez 2004; Balhoff et al. 2012). Only recently, Sochi (2015) presented an analytical solution for the flow of Carreau fluids through pipes, involving the solution of integral equations. The implementation of this analytical solution in YSM is not evident and should be specifically addressed in prospective studies.

YSM was used to characterize model porous media (Malvault 2013) and natural and synthetic porous media (Rodríguez de Castro et al. 2014, 2016) in previous studies, and the results were compared with MIP. As expected from the results of Chauveteau et al. (1996), the PSDs obtained by both methods did not coincide in all cases. The reasons for these discrepancies were discussed by Rodríguez de Castro et al. (2016). It is recalled that YSM is based on pressure drop measurements, so the characteristic pore dimension is related to the hydraulic diameter of the pores. In a different manner, the PSDs obtained by MIP are calculated from capillary pressure measurements, and the characteristic pore dimensions are related to the largest entrances or openings toward the pores (Roels et al. 2001; Giesche 2006). Consequently, YSM is expected to yield smaller pore sizes than MIP for a given porous medium. Also, the blind pores and the inter-connectedness between pores cannot be characterized by YSM.

It should be noted that YSM is based on the injection of an ideal yield stress fluid showing no thixotropy, no viscoelasticity and a well-defined yield stress. Among a number of candidate fluids, Rodríguez de Castro (2014) and Rodríguez de Castro et al. (2014, 2016) selected xanthan gum aqueous solutions due to their negligible thixotropy, their limited viscoelasticity (Jones and Walters 1989; Sorbie 1991), the stiffness of xanthan gum macromolecules and

their flat monolayer adsorption on pore walls (Chauveteau 1982; Sorbie 1991; Dario et al. 2011).

Despite the above-mentioned advantages, the shear viscosity of xanthan gum polymer solutions at low shear rates is finite, as described by Carreau's model (Carreau 1972), so strictly speaking xanthan gum solutions should be referred to as pseudo-yield stress. Indeed, due to the stiffness of the polymer molecule, xanthan semidilute aqueous solutions develop a high viscosity level at low shear rates and a very pronounced shear-thinning behaviour. Therefore, xanthan gum solutions have been reported to present an apparent yield stress (Withcomb and Macosko 1978; Carnali 1991; Song et al. 2006; Khodja 2008; Benmouffok-Benbelkacem et al. 2010), and previous works showed that the Herschel–Bulkley model described well the steady state shear flow of concentrated xanthan gum solutions (Rodríguez de Castro et al. 2014, 2016; Song et al. 2006). In this respect, there is much practical interest in considering concentrated xanthan gum solution as yield stress fluids in many applications.

For a fluid flowing through a capillary, assuming fully developed flow, the momentum balance under equilibrium state leads to a linear dependence of the shear stress on the radial coordinate r for a given pressure gradient:

$$\tau = \frac{\nabla P r}{2} \quad (3)$$

Xanthan gum concentrated solutions exhibit high viscosities at low shear stresses (lower Newtonian plateau), shear-thinning behaviour at intermediate shear stresses and a low viscosity plateau at high shear stresses (upper Newtonian plateau) (Rodríguez de Castro et al. 2014, 2016). According to Eq. (3), the fluid is subjected to higher shear stresses in the larger pores. Therefore, concentrated xanthan gum solutions flowing through a porous medium at a constant pressure gradient ∇P will be subjected to low shear stresses, that lie within the lower Newtonian plateau, in the small pores (high viscosity) while being subjected to higher shear stresses, outside this plateau, in the large pores. This is schematically represented in Fig. 1, where shear viscosity is plotted as a function of ∇P for pores with different sizes ($r_1 > r_2 > \dots > r_7$). From this figure, it can be deduced that the flow rate in all pores is negligible for $\nabla P < \nabla P_1$ (due to high viscosity values), while the fluid flows through all pores with low viscosity for $\nabla P > \nabla P_3$. For intermediate values of pressure gradient, e.g. ∇P_2 , the shear viscosity of the fluid is highly dependent on the pore size, which is similar to the case of an ideal yield stress fluid. Consequently, the success of xanthan gum polymer solutions as injected fluids in YSM tests will depend on their ability to exhibit high levels of viscosity at low values of ∇P and a strong decrease in viscosity at intermediate values of ∇P .

Shear viscosity versus shear stress relationships are known to be strongly dependent on polymer concentration C_p . For this reason, xanthan solutions with different polymer concentrations will be used in the following section to characterize the same porous material. This is expected to provide further insight into the choice of the C_p of the injection fluid.

3 Materials and Methods

The robustness of YSM will be first tested in the case of numerically generated experiments. An ideal Herschel–Bulkley fluid with known values of τ_0 , k and n will be numerically injected through a bundle of capillaries with known PSD so as to generate $(Q, \nabla P)$ data. Then, the YSM will be used to obtain the PSD from these $(Q, \nabla P)$ and a sensitivity analysis of the obtained PSD to errors in the rheological parameters will be performed. Also, a set of YSM

Fig. 1 Schematic representation of shear viscosity versus pressure gradient for the flow of xanthan gum-type polymer solutions through pores with different radii ($r_1 > r_2 > \dots > r_7$). Negligible flow through all pores is generated for $\nabla P < \nabla P_1$. Fluid flows with low viscosity through pores with $r > r_3$ for $\nabla P = \nabla P_2$ and through all pores for $\nabla P > \nabla P_3$

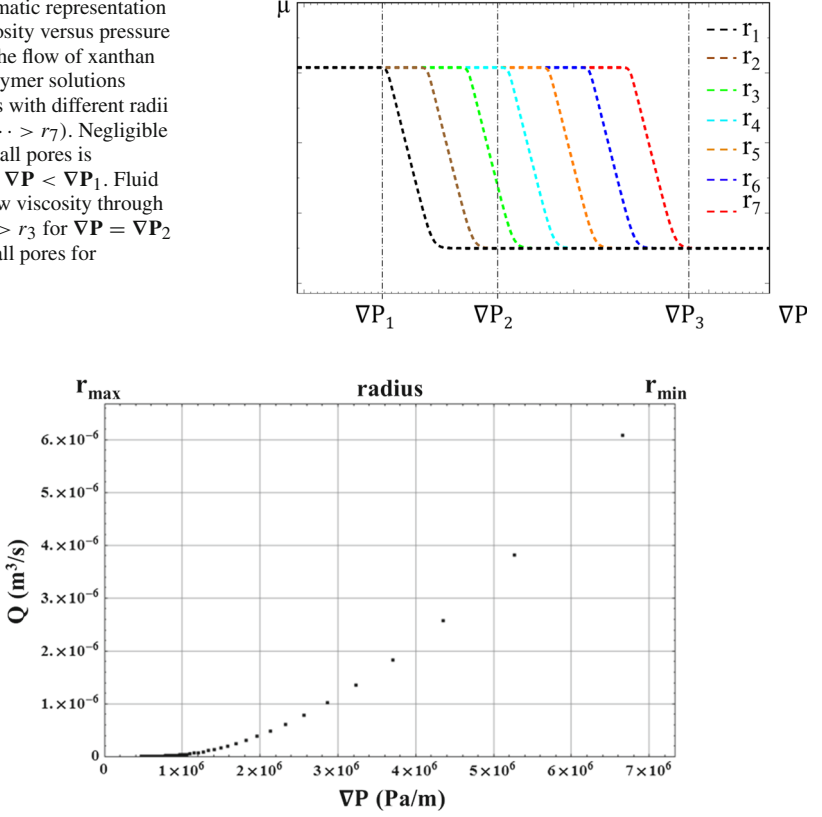


Fig. 2 $(Q_i, \nabla P_i)$ data corresponding to the numerical injection of a Herschel–Bulkley fluid with $\tau_0 = 10$ Pa, $k = 1$ Pa sⁿ and $n = 0.60$ through a bundle of 1,000,000 capillaries whose radii are distributed according to the original $p(r)$. The upper axis represents the radii of the pores joining the flow at each ∇P (smaller pores at higher ∇P)

laboratory experiments using xanthan gum solutions with different polymer concentrations are presented in order to assess the capacity of these fluids to approach the behaviour of a yield stress fluid.

3.1 Sensitivity Analysis of the Obtained PSD Versus τ_0 , k and n

Following the procedure presented by Rodríguez de Castro et al. (2014), a Herschel–Bulkley fluid with $\tau_0 = 10$ Pa, $k = 1$ Pa sⁿ and $n = 0.60$ was numerically injected through a bundle of 1,000,000 capillaries whose radii are distributed according to the following bimodal

probability density function: $p(r) = \frac{\omega_1}{\sqrt{2\pi}\sigma_1^2} e^{-\frac{(r-m_1)^2}{2\sigma_1^2}} + \frac{\omega_2}{\sqrt{2\pi}\sigma_2^2} e^{-\frac{(r-m_2)^2}{2\sigma_2^2}}$, which is a weighted

sum of two normal laws with means $m_1 = 12$ μ m and $m_2 = 24$ μ m, standard deviations, $\sigma_1 = 3$ μ m and $\sigma_2 = 6$ μ m, and weights $\omega_1 = 2/3$ and $\omega_2 = 1/3$. 50 different pressure gradients (N50) given by $\nabla P_i = \frac{2\tau_0}{r_i}$ with $i = (1, \dots, N)$, $r_i = r_{\max} - \frac{(r_{\max} - r_{\min})}{(N-1)}(i-1)$, $r_{\min} = m_1 - 3\sigma_1$, $r_{\max} = m_2 + 3\sigma_2$ were imposed and the resulting flow rates were calculated using Eq. (2). The obtained $(Q_i, \nabla P_i)$ data are provided in Fig. 2.

Then, YSM was applied to the $(Q_i, \nabla P_i)$ data using the correct values of τ_0 , k and n to calculate the PSD. The same $(Q_i, \nabla P_i)$ data were also exploited with YSM using overestimated or underestimated values of τ_0 , k and n in order to assess the sensitivity of the obtained PSD on these input parameters. In other words, the $(Q_i, \nabla P_i)$ data deduced from the original set of rheological inputs were used to obtain the PSD assuming a different set of rheological inputs. In each test, only one of the three rheological inputs (τ_0 , k or n) contained an error, while correct values were used for the other two parameters. Erroneous yield stresses $\tilde{\tau}_0$ with values $0.7\tau_0$, $0.9\tau_0$, $1.1\tau_0$ and $1.3\tau_0$ were tested. Likewise, erroneous consistencies \tilde{k} with values $1.1k$, $0.9k$, $1.3k$ and $0.7k$, and erroneous flow indexes \tilde{n} with values $0.95n$, $0.983n$, $1.017n$ and $1.05n$ were used to exploit the $(Q_i, \nabla P_i)$ data.

3.2 Experimental Setup and Procedure

In the present experiments, the injected fluids were xanthan gum solutions obtained by dissolving a certain amount of xanthan gum powder (Cargill 2013) in de-ionized and filtered water containing 400 ppm of NaN_3 as a bactericide. Four solutions with polymer concentrations of 4000, 5000, 6000 and 7000 ppm were prepared at $\text{pH} = 7$ using an overhead stirrer with blade impeller. The detailed procedure for preparing the xanthan gum solutions was described by Rodríguez de Castro (2014). During their preparation, the xanthan powders were progressively added to the water while stirring. Once all the powder was added, the solution was kept under moderate stirring (500 rpm) for a time period of 12–24 h depending on C_p . After that, the fluid was stored at a temperature of $4^\circ\text{C} \pm 1$ for 12 h and then degassed using a vacuum pump.

The experimental setup was the same as the one used by Rodríguez de Castro et al. (2014). In these experiments, each polymer solution was injected through a cylindrical core of Aerolith® 10 (PALL Corporation, USA). The samples were cylindrical with a length of $L = 10$ cm and a diameter of $D = 5$ cm. The two extremities of the cores were in contact with aluminium injector plates. Surfaces in contact with the porous medium were Teflon coated to prevent any ion exchange between the metal and the core. The lateral surface of the porous medium was coated with a non-wetting epoxy resin and then wrapped with epoxy-coated fibreglass to insure liquid imperviousness and mechanical strength. A differential pressure sensor (Rosemount 2009) was installed to measure the evolution of the pressure drop ΔP between the inlet and the outlet of the porous media, and the corresponding pressure gradient was calculated as $\nabla P = \frac{\Delta P}{L}$. The fluid was injected through the porous media at a controlled flow rate using a syringe pump (Harvard Apparatus 2012) and collected at the outlet using a vessel. Prior to saturation with xanthan gum solutions, the porous medium was saturated with degassed de-ionized and filtered water. Moreover, and to avoid bubble gas formation inside the porous medium, the polymer solution was also degassed under moderate vacuum.

A set of $N + 1$ $(Q_i, \Delta P_i)$ raw data were collected during each experiment, with $N + 1$ ranging from 39 to 53. The imposed flow rate during the injection of the solutions was steeply decreased, and the corresponding pressure drops were measured at the steady state using the pressure sensor. The time allowed for each measurement was optimized in order to minimize the possible polymer retention in the porous medium. The range of imposed flow rates was the same for all investigated polymer concentrations, covering from 2000 ml/h to 0.05 ml/h. The flow rates were slightly greater for the 4000 ppm solution since its lower viscosity generated lower pressure drops which were close to the limit of the working range of the pressure sensor. The relative standard deviation of the pressure drop measurements was 8% for $Q < 1$ ml/h, 1% for $1 \text{ ml/h} < Q < 150$ ml/h and 0.5% for $Q > 150$ ml/h. The temperature of the lab was kept constant at $20^\circ\text{C} \pm 0.1$ during all the experiments.

From these $(Q_i, \Delta P_i)$ raw data, the procedure described in Sect. 2 was used to obtain the PSD of the investigated porous medium. An analogous sample of the same porous medium was also analysed by MIP using a mercury porosimeter (Micromeritics 2008). Only an intrusion cycle was performed in the MIP test.

3.3 Fluid Properties

Xanthan gum is a naturally non-toxic polysaccharide, commonly used as rheology modifier (Garcia-Ochoa et al. 2000; Abidin et al. 2012) especially in manufacturing food grade products (Palaniraj and Jayaraman 2011), as well as in polymer flooding technics for EOR (Jones and Walters 1989; Abidin et al. 2012). The chemical composition, structure and other physico-chemical properties of xanthan gum macromolecules can be consulted elsewhere (Song et al. 2006; Garcia-Ochoa et al. 2000). In solution state, an isolated xanthan macromolecule is semirigid, with a contour length of typically 1 μm , a transverse size of approximately 2 nm (Rodd et al. 2000; Mongruel and Cloitre 2003; Iijima et al. 2007) and is usually modelled as a rod-like macromolecule (Chauveteau 1982; Milas and Rinaudo 1983; Carnali 1991; Lopez et al. 2003).

The shear rheology of the xanthan solutions used in the present experiments was characterized by means of a stress-controlled rheometer (ARG2 from TA Instruments) equipped with cone-plate geometry. All rheological measurements were taken at 20 °C by applying shear stresses linearly sampled from 0 to a maximum value producing a shear rate of approximately 1000 s^{-1} , which covered the range of shear rate experienced by the fluid in the porous medium (Rodríguez de Castro 2014).

The $\tau(\dot{\gamma})$ data were fitted to a Herschel–Bulkley law following the same procedure as Rodríguez de Castro et al. (2014, 2016). The measured rheograms and corresponding fits are displayed together in Fig. 3a. The same data were also plotted in terms of viscosity versus shear rate as shown in Fig. 3b. From Fig. 2, it is deduced that when polymer concentration is high, the viscosity at the lowest shear rates seems to diverge (within the considered shear rates interval) attaining very high values before drastically decreasing with increasing shear rates, thus approaching Herschel–Bulkley model. Therefore, the behaviour of the tested xanthan gum solutions is closer to that of an ideal yield stress fluid as C_p is increased. Consequently, the PSDs obtained by YSM are expected to be more accurate in the case of xanthan gum solutions with high values of C_p . The values of τ_0 , k and n obtained from fitting the rheograms to a Herschel–Bulkley law are represented as a function of C_p in Fig. 4. It is observed that whereas τ_0 and k are strongly dependent on C_p , n is almost constant within the explored range of C_p .

The uncertainty in the experimentally measured values of τ_0 , k and n was also assessed for comparison with the results of numerical experiments presented in Sect. 3.1. For all the tested values of C_p , the uncertainties corresponding to a 95% confidence interval were close to $\pm 4\%$ for τ_0 , $\pm 20\%$ for k and $\pm 4\%$ for n . This uncertainty was determined through evaluation of the goodness of fit of the measured rheogram to the reconstructed one (Herschel–Bulkley model with the obtained parameters).

4 Results

4.1 Numerical Experiments

As can be seen in Fig. 5, the PSDs obtained using the correct values of τ_0 , k and n are in good agreement with the original PSD. However, Fig. 5a shows that the errors in the values of

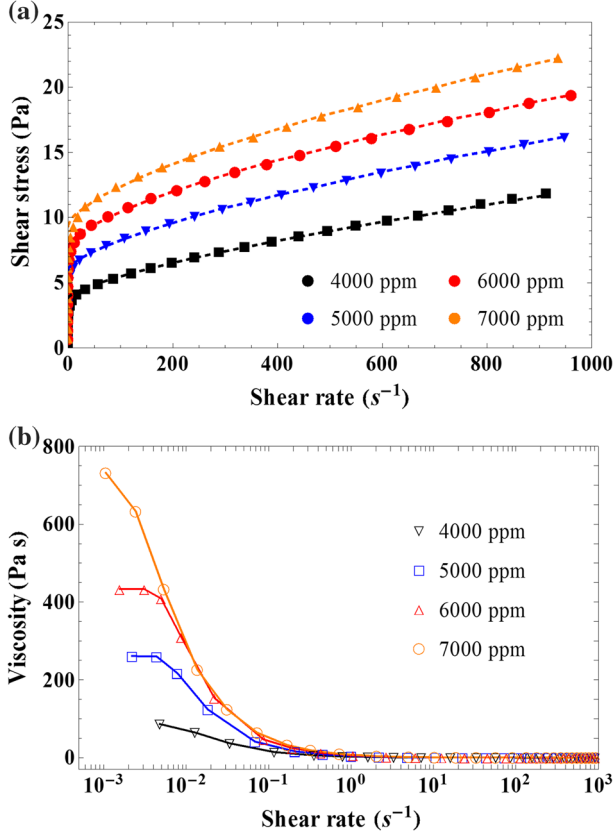


Fig. 3 **a** Rheograms for different polymer concentrations of the injected fluid. The symbols represent experimental data, and dashed lines represent the fitted curves using the Herschel-Bulkley model. **b** Effective viscosity versus shear rate. The symbols represent experimental data joined by continuous segments

the yield stress generate horizontal shifting of the obtained PSDs with respect to the original one. This shift is directed toward large pores in the case of overestimated τ_0 and toward small pores in the case of underestimated τ_0 . However, the form of the PSD is conserved in all cases. From Fig. 5b, it can be deduced that errors in the value of k do not entail significant changes in the obtained PSDs. Nonetheless, it should be noted that even though no significant change in the probabilities $p(r_i)$ of each pore size class r_i was observed, the calculated number of pores n_i with each radius did change. Indeed, no change is detected in terms of probability due to normalization with the total number of pores ($p(r_i) = n_i / \sum_j n_j$). This means that underestimation of k is compensated by a lesser number of pores, while overestimation of k is compensated by a greater number of pores.

Figure 5c shows that, unlike the previous cases, errors in n have a strong effect on the obtained PSDs, deforming it especially in the small pores region. This is explained by the fact that overestimation of n ($\hat{n} > n$) means underestimating the shear-thinning behaviour of the fluid. This leads to the underestimation of the contribution of large pores to the total flow rate at high flow rates, which is compensated by a greater number of small pores joining the flow at high pressure gradients. This results in an increasing shift of the calculated PSD with respect to the original PSD as the considered pore size decreases. Analogously,

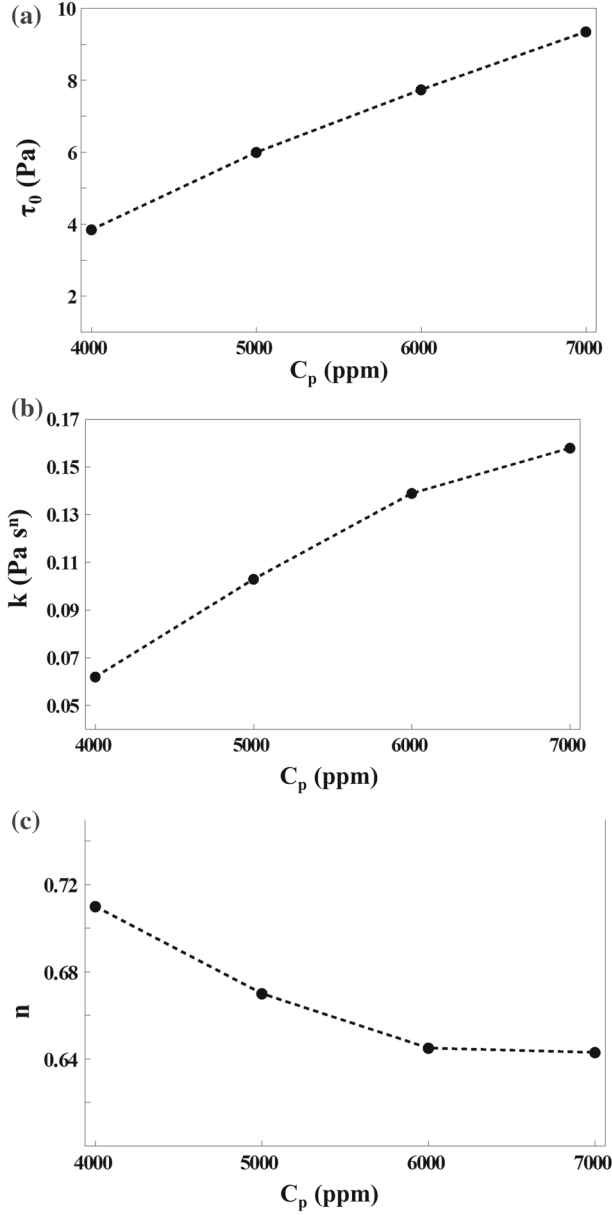


Fig. 4 a Yield stress τ_0 , b consistency k and c flow index n for each C_p value

underestimation of n ($\hat{n} < n$) results in underestimation of the number of small pores as a result of the overestimated contribution of large pores to total flow rate at high pressure gradients. It should be noted that MIP presents an analogous drawback, but the largest pores are mainly concerned in this case. Indeed, large pores are not detected by MIP as this method is only sensitive to the largest openings toward pore bodies (Roels et al. 2001; Giesche 2006).

The sensitivity of the PSDs obtained by YSM to errors in n is strongly dependent on the dispersion of the pore sizes. This is shown in Fig. 6, in which overestimated values of n

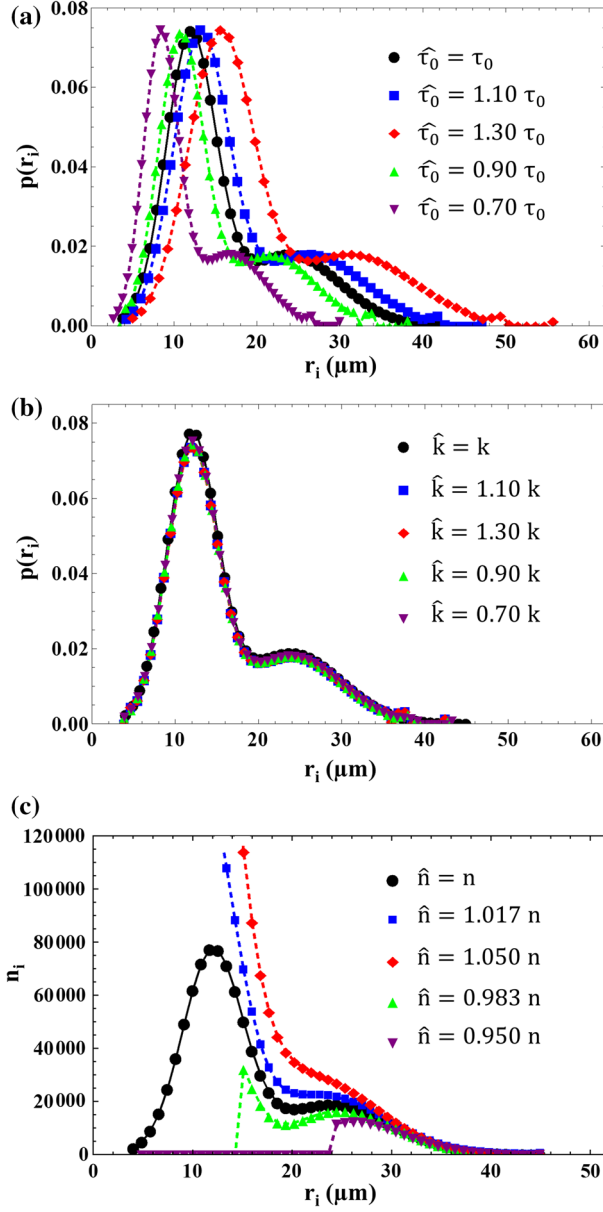


Fig. 5 PSDs obtained through application of YSM to the numerically generated $(Q_i, \nabla P_i)$ data using erroneous input values of **a** τ_0 , **b** k and **c** n . Black symbols represent the PSD obtained using the correct values of τ_0 , k and n as inputs. Blue, red, green and purple symbols represent the PSDs obtained using erroneous values of τ_0 , k and n

($\hat{n} = 1.033n$) are tested for Gaussian PSD with different standard deviations. It was observed that the more the PSD is dispersed, the more the YSM method is vulnerable to errors in n . Indeed, only moderate effects were reported for narrow PSDs. It is worth mentioning that

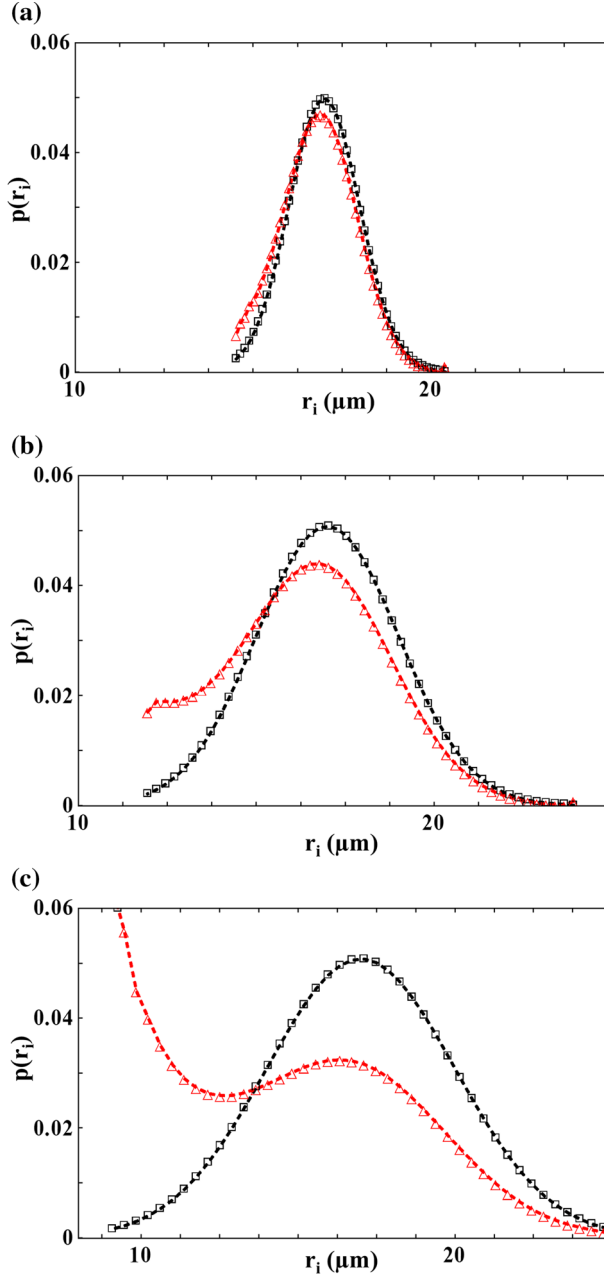


Fig. 6 PSDs calculated using overestimated values of n for original PSDs with different standard deviations. Red symbols represent the calculated PSD using $\hat{n} = 1.033n$. Black symbols represent the original PSDs, which are normal distributions with an average radius of $24\ \mu\text{m}$ and standard deviations of **a** $1\ \mu\text{m}$, **b** $2\ \mu\text{m}$ and **c** $3\ \mu\text{m}$, respectively

even though the errors in the rheological parameters τ_0 , k and n may shift or deform the obtained PSD, this does not generate significant deviations of α with respect to the case in which there is no error (α very close to 1.07 in all cases).

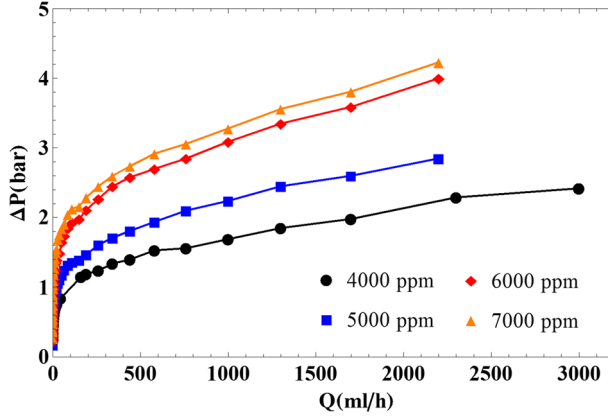


Fig. 7 ($Q_i, \Delta P_i$) raw data obtained from injection of xanthan gum solutions with different polymer concentrations through analogous samples of A10 sintered silicate

4.2 Laboratory Experiments

Figure 7 summarizes the experimental results obtained for all polymer concentrations C_p showing that, as expected, the more the solution is concentrated, the more the pressure loss is important for a given flow rate. It is recalled here that ΔP is linked to τ and likewise Q is linked to $\dot{\gamma}$. Therefore, the $\tau(\dot{\gamma})$ plot is similar to the $\Delta P(Q)$ plot. Also, it is remarked that a threshold pressure exists in the case of yield stress fluids, below which there is no flow. However, there is not such a threshold pressure for real fluids with apparent yield stress. Instead, there is a pressure gradient below which the flow rate is negligible.

The method presented in Sect. 2 was applied to the ($Q_i, \Delta P_i$) raw data shown in Fig. 7. It is remarked that similar values of α were obtained following the procedure presented by Rodríguez de Castro et al. (2016) for all tested polymer concentrations (α is comprised between 1.2 and 1.4). The resulting PSDs expressed in terms of relative volume $p_v(r_i)$ of pore classes of representative radii r_i are displayed in Fig. 8, together with the PSD deduced from MIP for comparison. It is observed that even if the obtained PSDs are quite similar in all cases, the more the polymer concentration is high, the larger is the pore size corresponding to the peak of the PSD and the lesser is the deviation of the obtained PSD from that of MIP. As explained before, more reliable PSDs are expected for higher concentrations due to the closer approximation to a yield stress fluid behaviour. It is also remarked that the PSD obtained by YSM for $C_p = 7000$ ppm is close to the one obtained by MIP for this material even if, strictly speaking, the quality of a PSD should not be assessed from its agreement with MIP.

5 Discussion

In Sect. 4.1, it was shown that the accuracy of PSD is mainly sensitive to errors in n , while the effects of the errors in τ_0 and k are much weaker. A potential solution to reduce the effects of errors in the determination of the value of n consists in the use of Bingham fluids, for which $n = 1$. Bingham model (Bingham 1916) can be written as:

$$\begin{cases} \tau = \tau_0 + k\dot{\gamma} & \text{for } \tau > \tau_0 \\ \dot{\gamma} = 0 & \text{for } \tau \leq \tau_0 \end{cases} \quad (4)$$

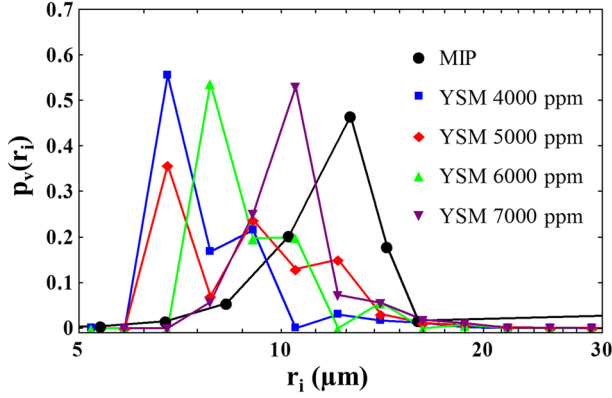


Fig. 8 Comparison between the PSD obtained with MIP (black symbols) and the PSDs obtained with YSM using different values of C_p (blue, red, green and purple symbols)

As can be observed in the preceding equation, only τ_0 and k are involved in the case of Bingham fluids, so the sensitivity of YSM to errors in n is expected to be lower when using this type of yield stress fluids. However, it is noted that most yield stress fluids present a certain degree of shear-thinning behaviour, so finding a real Bingham fluid can be challenging. Some examples of Bingham fluids can be found in the works of Bingham (1916) and Bernardiner and Protopapas (1994).

Despite the advantages of its simplicity, the classical bundle of capillaries model, which is also frequently used to exploit data coming from capillary pressure measurements in MIP, can be considered as a drawback of YSM. For a better description of the actual topology of the pore space, some improvements have been proposed in the literature and were reviewed by Malvault et al. (2017). In their recent work, Malvault et al. (2017) simulated the flow yield stress fluids through improved bundle of capillaries models to evaluate the effects of non-circularity of the cross section and its axial variation. These authors showed that a non-circularity only had a moderate influence on the flow rate versus pressure drop relationship. In contrast, the latter authors observed that the onset pressure gradient obtained in capillaries with varying cross section was increased with respect to capillaries having a constant cross section equal to the minimum constriction of the pores with axial variation. The inclusion of this effect in YSM is expected to result in higher accuracy of the PSDs obtained from laboratory experiments and must be the scope of future work.

Given that the uncertainty on the experimental determination of n was estimated to be $\pm 4\%$ (95% confidence interval), one may argue that the PSD obtained from laboratory experiments might be deformed in the same manner as shown in Fig. 5c for numerical experiments. However, it should be noted that the PSD of the A10 sintered silicates investigated here was quite narrow and had only one peak. Therefore, the sensitivity of the PSDs obtained with YSM to errors in n is expected to be lower than in the case of the numerical tests for the reasons presented in Sect. 4.1. In order to go further, flow indexes \tilde{n} with values of $1.05n$ and $0.95n$ (where n is the flow index obtained through fitting of the rheograms as explained in Sect. 3.3) were also used to exploit the $(Q_i, \Delta P_i)$ raw data presented in Fig. 7. The resulting PSDs are displayed in Fig. 9, showing only slight differences when n is increased or decreased by 5%, especially for the highest values of C_p .

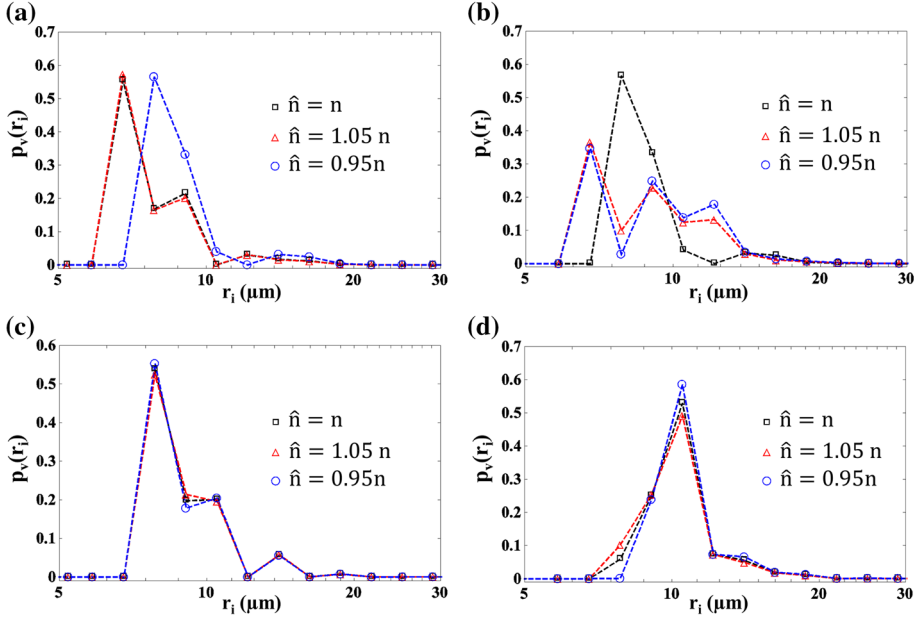


Fig. 9 PSDs obtained with YSM for **a** $C_p = 4000$ ppm, **b** $C_p = 5000$ ppm, **c** $C_p = 6000$ ppm and **d** $C_p = 7000$ ppm using different values \hat{n} of the flow index: $\hat{n} = n$, $\hat{n} = 1.05n$ and $\hat{n} = 0.95n$, with n being the flow index obtained through fitting of the rheograms for each fluid

6 Summary and Conclusions

In this work, the robustness of YSM method was investigated in order to evaluate its experimental feasibility in the case of real laboratory experiments. In particular, the sensitivity of the obtained PSDs to the use of pseudo-yield stress fluids and errors in the rheological inputs of the method was analysed. Also, the effects of polymer concentration on the expected accuracy of the PSD were assessed.

Differences between ideal and pseudo-yield stress fluids as aqueous xanthan gum solutions were discussed in terms of their shear viscosity dependence on shear rate. It was concluded that concentrated polymer solutions emulate better the yield stress fluid behaviour due to their high viscosity values at low shear rates. Given that the shear rate to which the fluid is subjected decreases with decreasing pore size, the high viscosity levels at low shear rates presented by concentrated solutions lead to negligible flow rates in the small pores, behaving similarly to a yield stress fluid.

A set of laboratory experiments was carried out in order to characterize the PSD of a synthetic porous medium with YSM using xanthan gum solutions with different polymer concentrations, C_p , and the results were compared to the PSDs obtained by MIP. As expected, better agreement between both methods was observed for the highest values of C_p .

Numerical experiments were performed to evaluate the sensitivity of the PSDs obtained by YSM to the input rheological parameters. The results of these experiments showed that the accuracy of PSD is mainly sensitive to errors in the flow index, n , while the effects of the errors in the yield stress, τ_0 , and consistency, k , are moderate. The effects of errors in n were also observed to be weaker in the case of narrow PSDs with only one peak, as the one

experimentally characterized in the present laboratory experiments. A potential solution was proposed, consisting in the use of Bingham fluids with only τ_0 and k as rheological inputs.

The results of the present work permitted to gain further insight into the choice of the injection fluid, the robustness of YSM and its efficacy as an alternative non-toxic porosimetry method.

References

- Abidin, A.Z., Puspasari, T., Nugroho, W.A.: Polymers for enhanced oil recovery technology. *Proc. Chem.* **4**, 11–16 (2012)
- Ambari, A., Benhamou, M., Roux, S., Guyon, E.: Distribution des tailles des pores d'un milieu poreux déterminée par l'écoulement d'un fluide à seuil. *C. R. Acad. Sci. Paris* **311**, 1291–1295 (1990)
- Balhoff, M., Sanchez-Rivera, D., Kwok, A., Mehmani, Y., Prodanovic, M.: Numerical algorithms for network modeling of yield stress and other non-Newtonian fluids in porous media. *Transp. Porous Media* **93**(3), 363–379 (2012)
- Benmouffok-Benbelkacem, G., Caton, F., Baravian, C., Skali-Lami, S.: Non-linear viscoelasticity and temporal behavior of typical yield stress fluids: carbopol, xanthan and ketchup. *Rheol. Acta* **49**, 305–314 (2010)
- Bernardiner, M.G., Protopapas, A.L.: Progress on the theory of flow in geologic media with threshold gradient. *J. Environ. Sci. Health. A Environ. Sci. Eng* **29**, 249–275 (1994)
- Bingham, E.C.: An investigation of the laws of plastic flow. *US Bur. Stand. Bull.* **13**, 309–353 (1916)
- Burlion, N., Bernard, D., Chen, D.: X-ray microtomography, application to microstructure analysis of a cementitious material during leaching process. *Cem. Concr. Res.* **36**, 346–357 (2006)
- Cargill: Satiaxane CX 930. <https://www.cargill.com/bioindustrial/industrial-xanthan-gum> (2013). Accessed 13 June 2017
- Carnali, J.O.: A dispersed anisotropic phase as the origin of the weak-gel properties of aqueous xanthan gum. *J. Appl. Polym. Sci.* **43**, 929–941 (1991)
- Carreau, P.J.: Rheological equations from molecular network theories. *Trans. Soc. Rheol.* **16**, 99–127 (1972)
- Chhabra, R.P., Richardson, J.F.: *Non-Newtonian Flow and Applied Rheology: Engineering Applications*. Elsevier, Amsterdam (2008)
- Chaplain, V., Mills, P., Guiffant, G., Cerasi, P.: Model for the flow of a yield fluid through a porous medium. *J. Phys. II Fr.* **2**, 2145–2158 (1992)
- Chauveteau, G.: Rodlike polymer solution flow through fine pores: influence of pore size on rheological behavior. *J. Rheol.* **26**, 111–142 (1982)
- Chauveteau, G., Nabzar, L., El Attar, L., Jacquin, C.: Pore structure and hydrodynamics in sandstones. In: SCA Conference Paper Number 9607 (1996)
- Chevalier, T., Talon, L.: Generalization of Darcy's law for Bingham fluids in porous media: from flow-field statistics to the flow-rate regimes. *Phys. Rev. E* **91**, 023011 (2015a)
- Chevalier, T., Talon, L.: Moving line model and avalanche statistics of Bingham fluid flow in porous media. *Eur. Phys. J. E* **38**(7), 76 (2015b)
- Choi, Y.C., Kim, J., Choi, S.: Mercury intrusion porosimetry characterization of micropore structures of high-strength cement pastes incorporating high volume ground granulated blast-furnace slag. *Constr. Build. Mater.* **137**, 96–103 (2017)
- Dario, A.F., Hortencio, L.M.A., Sierakowski, M.R., Neto, J.C.Q., Petri, D.F.S.: The effect of calcium salts on the viscosity and adsorption behavior of xanthan. *Carbohydr. Polym.* **84**, 669–676 (2011)
- Diamond, S.: Mercury porosimetry. An inappropriate method for the measurement of pore size distributions in cement-based materials. *Cem. Concr. Res.* **30**, 1517–25 (2000)
- Garcia-Ochoa, F., Santosa, V.E., Casasb, J.A., Gómez, E.: Xanthan gum: production, recovery, and properties. *Biotechnol. Adv.* **18**, 549–579 (2000)
- Giesche, H.: Mercury porosimetry: a general (practical) overview. *Part. Part. Syst. Charact.* **23**, 1–11 (2006)
- Harvard Apparatus: <http://www.harvardapparatus.com/standard-infuse-withdraw-phd-ultra-syringe-pumps.html> (2012). Accessed 13 June 2017
- Houston, A.N., Otten, W., Falconer, R., Monga, O., Baveye, P.C., Hapca, S.M.: Quantification of the pore size distribution of soils: assessment of existing software using tomographic and synthetic 3D images. *Geoderma* **299**, 73–82 (2017)
- Iijima, M., Shinozaki, M., Hatakeyama, T., Takahashi, M., Hatakeyama, H.: AFM studies on gelation mechanism of xanthan gum hydrogels. *Carbohydr. Polym.* **68**, 701–707 (2007)

- Jones, D.M., Walters, K.: The behavior of polymer solutions in extension-dominated flows with applications to enhanced oil recovery. *Rheol. Acta* **28**, 482–498 (1989)
- Juarez, S., Nunan, N., Duday, A.-C., Pouteau, V., Schmidt, S., Hapca, S., Falconer, R., Otten, W., Chenu, C.: Effects of different soil structures on the decomposition of native and added organic carbon. *Eur. J. Soil Biol.* **58**, 81–90 (2013)
- Khodja, M.: Les fluides de forage: étude des performances et considerations environnementales. Ph.D. thesis, Institut National Polytechnique de Toulouse (2008)
- Lala, A.M.S., El-Sayed, N.A.A.: Controls of pore throat radius distribution on permeability. *J. Petrol. Sci. Eng.* **157**, 941–950 (2017)
- Lindquist, W.B., Venkatarangan, A.: Pore and throat size distributions measured from synchrotron X-ray tomographic images of Fontainebleau sandstones. *J. Geophys. Res. Solid Earth.* **105**(B9), 21509–21527 (2000)
- Lopez, X.: Pore-scale modelling of non-Newtonian flow. Ph.D. thesis, Imperial College, London (2004)
- López, X., Valvatne, P.H., Blunt, M.J.: Predictive network modeling of single-phase non-Newtonian flow in porous media. *J. Colloid Interface Sci.* **264**, 256–265 (2000)
- Lopez, X., Valvatne, P., Blunt, M.: Predictive network modeling of single-phase non-Newtonian flow in porous media. *J. Colloid Interface Sci.* **264**(1), 256–265 (2003)
- Malvault, G.: Détermination expérimentale de la distribution de taille de pores d'un milieu poreux par l'injection d'un fluide à seuil ou par analyse fréquentielle. Ph.D. thesis, Arts et Métiers ParisTech (2013)
- Malvault, G., Ahmadi, A., Omari, A.: Numerical simulation of yield stress fluid flow in capillary bundles: influence of the form and the axial variation in the cross section. *Transp. Porous Med.* **120**, 255–270 (2017)
- Micromeritics: <http://www.micromeritics.com/Product-Showcase/AutoPore-IV.aspx> (2008). Accessed 13 June 2017
- Milas, M., Rinaudo, M.: Properties of the concentrated xanthan gum solutions. *Polym. Bull.* **10**, 271–273 (1983)
- Monga, O., Bousso, M., Garnier, P., Pot, V.: Using pore space 3D geometrical modelling to simulate biological activity: impact of soil structure. *Comput. Geosci.* **35**, 1789–1801 (2009)
- Mongruel, A., Cloitre, M.: Axisymmetric orifice flow for measuring the elongational viscosity of semi-rigid polymer solutions. *J. Nonnewton. Fluid Mech.* **110**, 27–43 (2003)
- Nash, S., Rees, D.A.S.: The effect of microstructure on models for the flow of a Bingham fluid in porous media: one-dimensional flows. *Transp. Porous Media* **116**(3), 1073–1092 (2017)
- Oukhleif, A., Champmartin, S., Ambari, A.: Yield stress fluids method to determine the pore size distribution of a porous medium. *J. Nonnewton. Fluid Mech.* **204**, 87–93 (2014)
- Palaniraj, A., Jayaraman, V.: Production, recovery and applications of xanthan gum by *Xanthomonas campestris*. *J. Food Eng.* **106**, 1–12 (2011)
- Prodanovic, M., Lindquist, W.B., Seright, R.S.: Porous structure and fluid partitioning in polyethylene cores from 3D X-ray microtomographic imaging. *J. Colloid Interface Sci.* **298**, 282–297 (2006)
- Prodanovic, M., Lindquist, W.B., Seright, R.S.: 3D image-based characterization of fluid displacement in a Berea core. *Adv. Water Resour.* **30**, 214–226 (2007)
- Rezaee, R.: *Fundamentals of Gas Shale Reservoirs*. Wiley, New York (2015)
- Rodd, A.B., Dunstan, D.E., Boger, D.V.: Characterisation of xanthan gum solutions using dynamic light scattering and rheology. *Carbohydr. Polym.* **42**, 159–174 (2000)
- Rodríguez de Castro, A.: Flow experiments of yield stress fluids in porous media as a new porosimetry method. Ph.D. thesis, Arts et Métiers ParisTech. https://pastel.archives-ouvertes.fr/file/index/docid/1068908/filename/RODRIGUEZ_-_DE_-_CASTRO.pdf (2014)
- Rodríguez de Castro, A., Omari, A., Ahmadi-Sénichault, A., Bruneau, D.: Toward a new method of porosimetry: principles and experiments. *Transp. Porous Media* **101**, 349–364 (2014)
- Rodríguez de Castro, A., Omari, A., Ahmadi-Sénichault, A., Savin, S., Madariaga, L.-F.: Characterizing porous media with the yield stress fluids porosimetry method. *Transp. Porous Media* **114**, 213–233 (2016)
- Roels, S., Elsen, J., Carmeliet, J., Hens, H.: Characterisation of pore structure by combining mercury porosimetry and micrography. *Mater. Struct.* **34**(2), 76–82 (2001)
- Rosemount: <http://www2.emersonprocess.com/fr-fr/brands/rosemount/pressure/pressure-transmitters/3051-pressure-transmitters/pages/index.aspx> (2009). Accessed 13 June 2017
- Rouquerol, J., Baron, G., Denoyel, R., Giesche, H., Groen, J., Klobes, P., Levitz, P., Neimark, A.V., Rigby, S., Skudas, R., Sing, K., Thommes, M., Unger, K.: Liquid intrusion and alternative methods for the characterization of macroporous materials (IUPAC technical report). *Pure Appl. Chem.* **84**, 107–136 (2012)
- Sheng, J.J.: *Modern Chemical Enhanced Oil Recovery, Theory and Practice*. Gulf Professional Publishing, Boston (2011)

- Skelland, A.H.P.: Non-Newtonian Flow and Heat Transfer. Wiley, New York (1967)
- Sochi, T.: Analytical solutions for the flow of Carreau and cross fluids in circular pipes and thin slits. *Rheol. Acta* **54**, 745–756 (2015)
- Song, K.-W., Kim, Y.-S., Chang, G.S.: Rheology of concentrated xanthan gum solutions: steady shear flow behavior. *Fibers Polym.* **7**, 129–138 (2006)
- Sorbie, K.S.: Polymer-Improved Oil Recovery. Blackie and Son Ltd, Glasgow (1991)
- United Nations: United Nations Environment Programme. Text of the Minamata Convention on Mercury for adoption by the Conference of Plenipotentiaries. The Conference of Plenipotentiaries on the “Minamata Convention on Mercury”. <http://www.mercuryconvention.org/Convention/tabid/3426/language/en-US/Default.aspx> (2013). Accessed 13 June 2017
- Viani, A., Sotiriadis, K., Kumpová, I., Mancini, L., Appavou, M.-S.: Microstructural characterization of dental zinc phosphate cements using combined small angle neutron scattering and microfocus X-ray computed tomography. *Dent. Mater.* **33**, 402–417 (2017)
- Wang, L., Tian, Y., Yu, X., Wang, C., Yao, B., Wang, S., Winterfeld, P.H., Wang, X., Yang, Z., Wang, Y., Cui, J., Wu, Y.-S.: Advances in improved/enhanced oil recovery technologies for tight and shale reservoirs. *Fuel* **210**, 425–445 (2017)
- Wildenschild, D., Sheppard, A.P.: X-ray imaging and analysis techniques for quantifying pore-scale structure and processes in subsurface porous medium systems. *Adv. Water Resour.* **51**, 217–246 (2013)
- Withcomb, P.J., Macosko, C.W.: Rheology of xanthan gum. *J. Rheol.* **22**(5), 493 (1978)
- Zaffar, M., Lu, S.G.: Pore size distribution of clayey soils and its correlation with soil organic matter. *Pedosphere* **25**, 240–249 (2015)
- Zhao, G., Zhao, T.S., Xu, J., Lin, Z., Yan, X.: Impact of pore size of ordered mesoporous carbon FDU-15-supported platinum catalysts on oxygen reduction reaction. *Int. J. Hydrog. Energy* **42**, 3325–3334 (2017)
- Zhou, S., Liu, D., Cai, Y., Yao, Y., Che, Y., Liu, Z.: Multi-scale fractal characterizations of lignite, subbituminous and high-volatile bituminous coals pores by mercury intrusion porosimetry. *J. Nat. Gas Sci. Eng.* **44**, 338–350 (2017)